## Combined Surrey Boroughs and Districts survey results 2017 Your view on Taxi and Private Hire Conviction Policy and Safeguarding Training

Wednesday, December 06, 2017

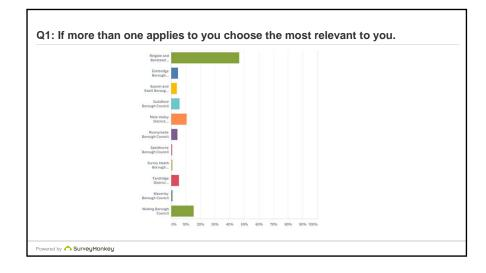
Powered by 🏠 SurveyMonkey

# 393

**Total Responses** 

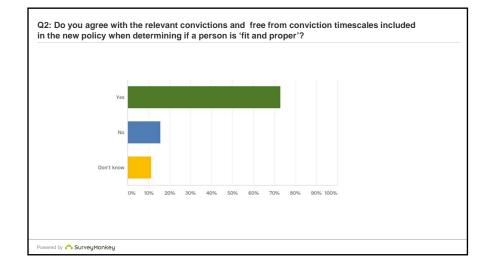
Date Created: Tuesday, June 27, 2017

Powered by 🧄 SurveyMonkey

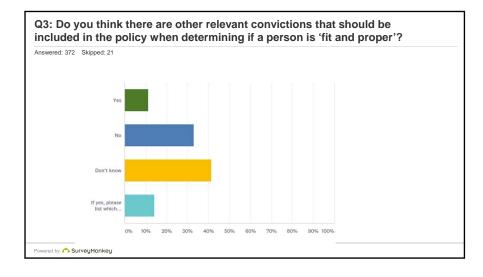



#### Q1: If more than one applies to you choose the most relevant to you. ANSWER CHOICES RESPONSES 46.56% 183 Reigate and Banstead Borough Council 19 4.83% Elmbridge Borough Council. 4.07% 16 Epsom and Ewell Borough Council 5.85% 23 Guildford Borough Council 10.69% 42 Mole Valley District Council 4.33% 17 Runnymede Borough Council 0.76% 3 Spelthorne Borough Council 1.02% 4 Surrey Heath Borough Council. 5.34% 21 Tandridge District Council 1.02% 4 Waverley Borough Council 15.52% 61 Woking Borough Council TOTAL 393

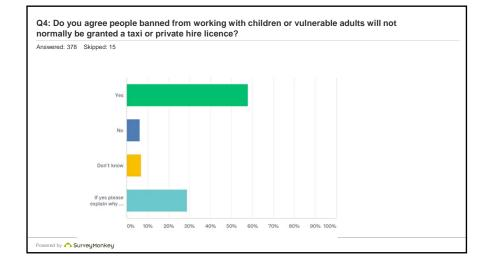
Powered by 🥎 SurveyMonkey



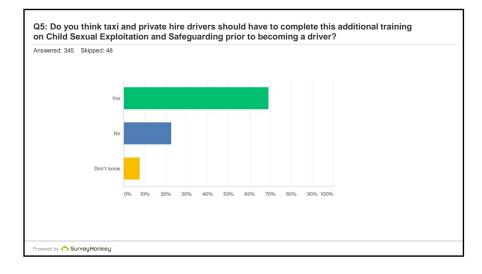
Answer choices Responses   Yes 72.99% 273   No 15.78% 59   Don't know 11.23% 42   TOTAL 374				
Yes 72.99% 273   No 15.78% 59   Don't know 11.23% 42				
No 15.78% 59   Don't know 11.23% 42	ANSWER CHOICES	RESPONSES		
Don't know 11.23% 42	Yes	72.99%	273	
DOITNING	No	15.78%	59	
TOTAL 374	Don't know	11.23%	42	
	TOTAL		374	



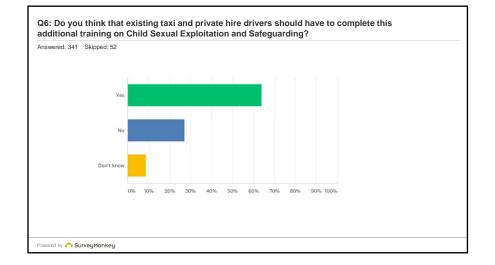




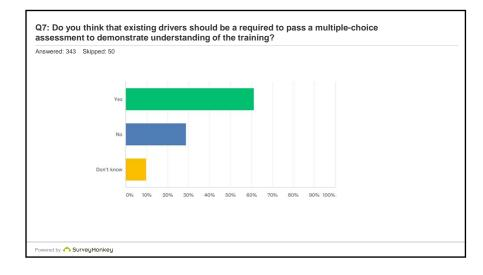
VER CHOICES RESPONSES	
57.94%	219
6.35%	24
know 6.88%	26
please explain why and time free from convictions? 28.84%	109
L	378
please explain with and time nee norm convictions?	



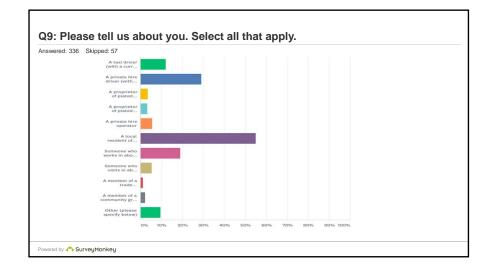
ANSWER CHOICES RESPONSES
Yes 69.28% 239
No 22.90% 79
Don't know 7.83% 27
TOTAL 345



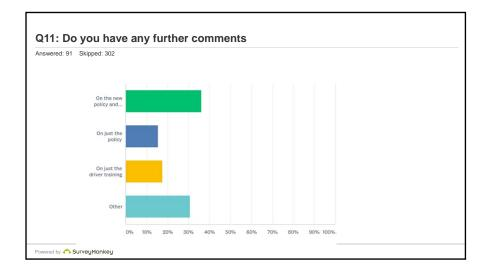
ANSWER CHOICES	RESPONSES	
Yes	63.93%	218
No	27.27%	93
Don't know	8.80%	30
TOTAL		341



ANSWER CHOICES	RESPONSES	
Yes	61.22%	210
No	28.86%	99
Don't know	9.91%	34
TOTAL		343

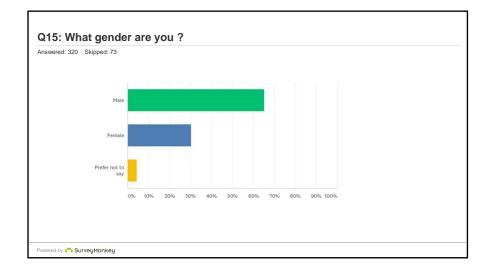


Answered: 336	Skipped: 57		
	ANSWER CHOICES	RESPONSE	S
	A taxi driver (with a current licence)	12.20%	41
	A private hire driver (with a current licence)	29.17%	98
	A proprietor of plated hackney carriage vehicle	3.57%	12
	A proprietor of plated private hire vehicle	3.27%	11
	A private hire operator	5.65%	19
	A local resident of above Borough	55.06%	185
	Someone who works in above Borough	19.05%	64
	Someone who visits in above Borough	5.36%	18
	A member of a trade association (please specify below)	1.19%	4
	A member of a community group (please specify below)	2.38%	8
	Other (please specify below)	9.52%	32
	Total Respondents: 336		

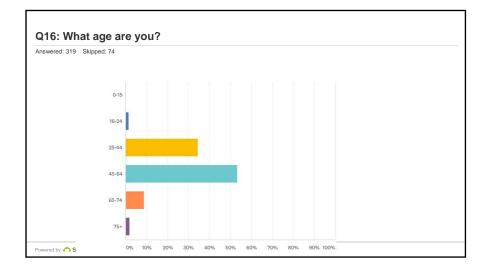


33
33
00
14
16
28
91

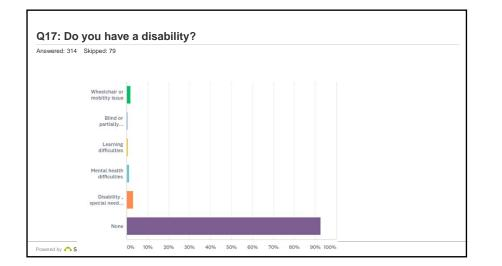
#### 5



d: 320 Skipped: 73		
ANSWER CHOICES	RESPONSES	
Male	65.31%	209
Female	30.31%	97
Prefer not to say	4.38%	14
TOTAL		320



Answered: 319	Skipped: 74		
	ANSWER CHOICES	RESPONSES	
	0-15	0.00%	0
	16-24	1.57%	5
	25-44	34.48%	110
	45-64	53.29%	170
	65-74	8.78%	28
	75+	1.88%	6
	TOTAL		319



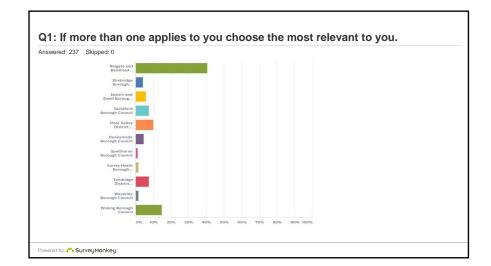
nswered: 314	Skipped: 79		
	ANSWER CHOICES	RESPONSE	S
	Wheelchair or mobility issue	1.91%	6
	Blind or partially sighted	0.32%	1
	Learning difficulties	0.64%	2
	Mental health difficulties	1.27%	4
	Disability, special need or medical condition not listed	3.18%	10
	None	92.68%	291
	TOTAL		314



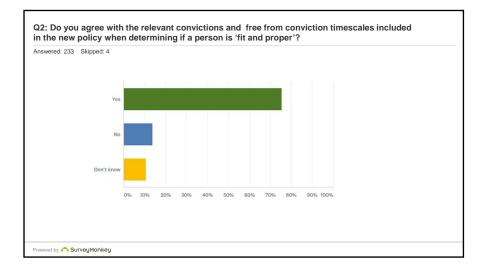
237 Total Responses

Date Created: Tuesday, June 27, 2017

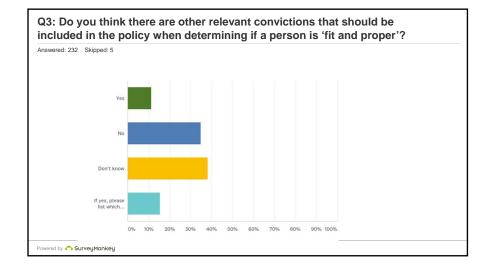
Powered by 🥎 SurveyMonkey



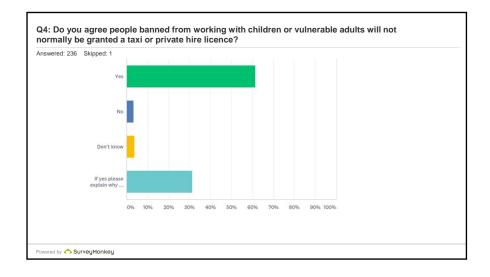
nswered: 237	Skipped: 0			
	ANSWER CHOICES	RESPONSES		
	Reigate and Banstead Borough Council	40.51%	96	
	Elmbridge Borough Council	4.22%	10	
	Epsom and Ewell Borough Council	5.91%	14	
	Guildford Borough Council	7.59%	18	
	Mole Valley District Council	10.13%	24	
	Runnymede Borough Council	4.64%	11	
	Spelthorne Borough Council	1.27%	3	
	Surrey Heath Borough Council.	1.69%	4	
	Tandridge District Council	7.59%	18	
	Waverley Borough Council	1.69%	4	
	Woking Borough Council	14.77%	35	
	TOTAL		237	

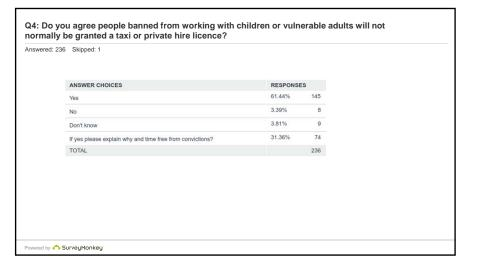


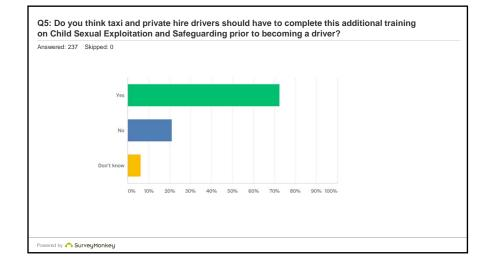
ANSWER CHOICES RESPONSES   Yes 75.54% 176   No 13.73% 32   Don't know 10.73% 25   TOTAL 233	nswered: 233	Skipped: 4			
No 13.73% 32   Don't know 10.73% 25		ANSWER CHOICES	RESPONSES		
Don't know 10.73% 25		Yes	75.54%	176	
DOITTRICH		No	13.73%	32	
TOTAL 233		Don't know	10.73%	25	
		TOTAL		233	



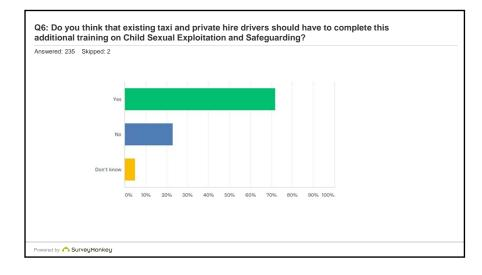
Inswered: 232 Skipped: 5		
ANSWER CHOICES	RESPON	ISES
Yes	11.21%	26
No	34.91%	81
Don't know	38.36%	89
If yes, please list which convictions, give reason why and appropriate timescale free from conviction	15.52%	36
TOTAL		232
TUTAL.		232



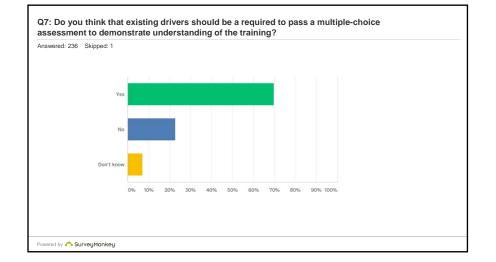




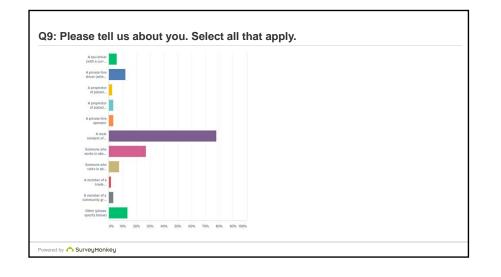
Answered: 237	Skipped: 0			
	ANSWER CHOICES	RESPONSES		
	Yes	72.57%	172	
	No	21.10%	50	
	Don't know	6.33%	15	
	TOTAL		237	



Answered: 235	Skipped: 2		
	ANSWER CHOICES	RESPONSES	
	Yes	71.91%	169
	No	22.98%	54
	Don't know	5.11%	12
	TOTAL		235

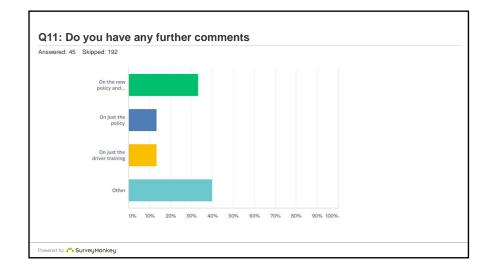


swered: 236 Skipped: 1			
ANSWER CHOICES	RESPONSES		
Yes	69.92%	165	
No	22.88%	54	
Don't know	7.20%	17	
TOTAL		236	

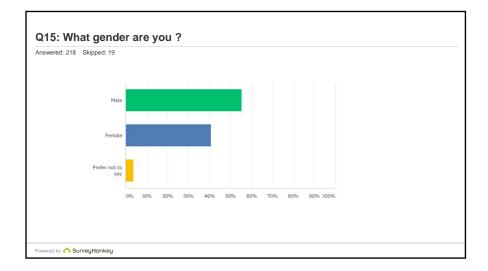


ANSWER CHOICES	RESPONSE	S
A taxi driver (with a current licence)	5.91%	14
A private hire driver (with a current licence)	12.24%	29
A proprietor of plated hackney carriage vehicle	2.53%	6
A proprietor of plated private hire vehicle	3.38%	8
A private hire operator	3.38%	8
A local resident of above Borough	78.06%	185
Someone who works in above Borough	27.00%	64
Someone who visits in above Borough	7.59%	18
A member of a trade association (please specify below)	1.69%	4
A member of a community group (please specify below)	3.38%	8
Other (please specify below)	13.50%	32
Total Respondents: 237		

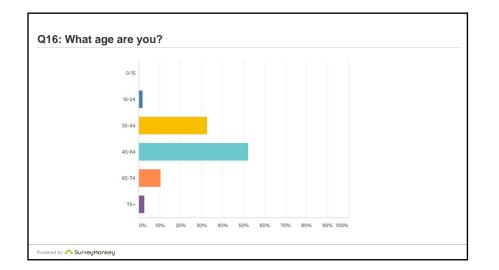
### 11



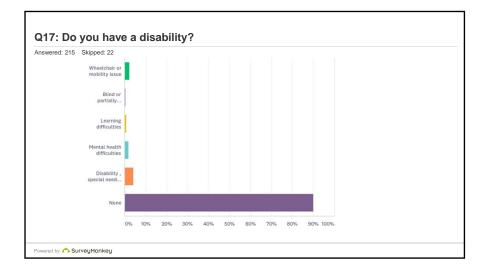
NSWER CHOICES RESPONSES
n the new policy and driver training 33.33%
n just the policy 13.33%
n just the driver training 13.33%
ther 40.00%
TAL



rered: 218 Skipped: 19		
ANSWER CHOICES	RESPONSES	
Male	55.50%	121
Female	40.83%	89
Prefer not to say	3.67%	8
TOTAL		218



nswered: 21	8 Skipped: 19		
	ANSWER CHOICES	RESPONSES	
	0-15	0.00%	0
	16-24	1.83%	4
	25-44	32.57%	71
	45-64	52.29%	114
	65-74	10.55%	23
	75+	2.75%	6
	TOTAL		218



Answered: 215	Skipped: 22		
	ANSWER CHOICES	RESPONSE	ES
	Wheelchair or mobility issue	2.33%	5
	Blind or partially sighted	0.47%	1
	Learning difficulties	0.93%	2
	Mental health difficulties	1.86%	4
	Disability, special need or medical condition not listed	4.19%	9
	None	90.23%	194
	TOTAL		215

Trade Surrey wide survey results 2017 Your view on Taxi and Private Hire Conviction Policy and Safeguarding Training

Powered by 🏠 SurveyMonke

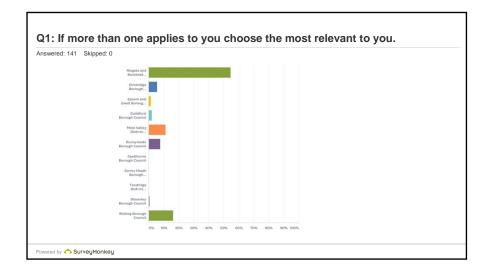
# 141

**Total Responses** 

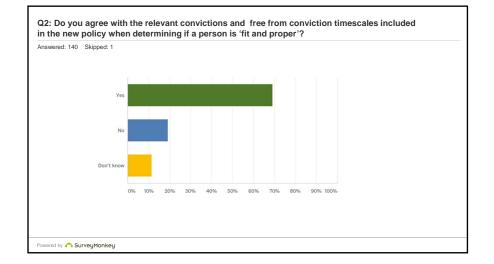
Date Created: Tuesday, June 27, 2017

Complete Responses: 137

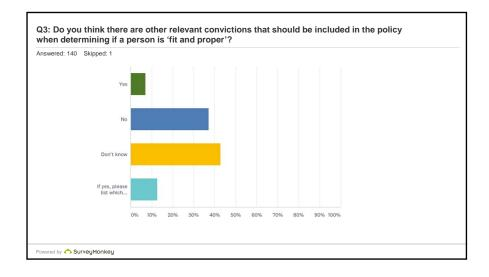
Powered by 🧄 SurveyMonkey




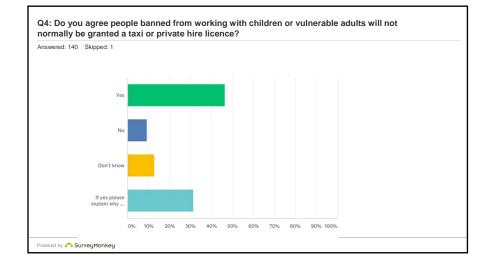
wered: 141 Skipp	ed: 0		
ANS	SWER CHOICES	RESPONSES	
Reig	ate and Banstead Borough Council	54.61%	77
Elm	bridge Borough Council	5.67%	8
Eps	om and Ewell Borough Council	1.42%	2
Guil	dford Borough Council	2.13%	3
Mol	e Valley District Council	11.35%	16
Run	nymede Borough Council	7.80%	11
Spe	Ithorne Borough Council	0.00%	0
Sur	ey Heath Borough Council.	0.00%	0
Tan	dridge District Council	0.00%	0
Way	verley Borough Council	0.71%	1
Wol	ing Borough Council	16.31%	23
TOT	AL		141



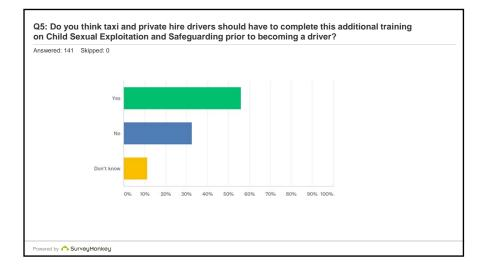
ISWEICU. 14	) Skipped: 1			
	ANSWER CHOICES	RESPONSES		
	Yes	69.29%	97	
	No	19.29%	27	
	Don't know	11.43%	16	
	TOTAL		140	



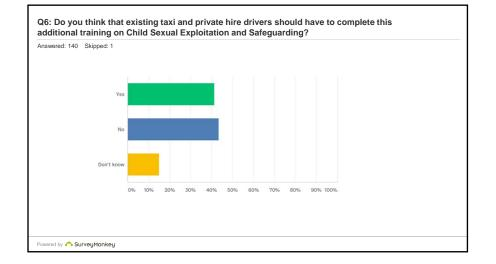




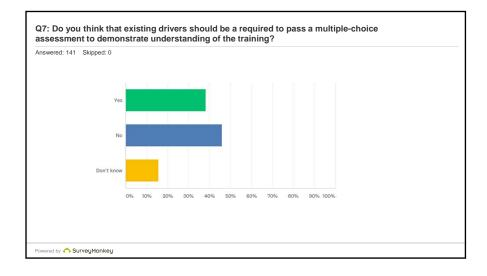
s
65
13
18
44
140
4



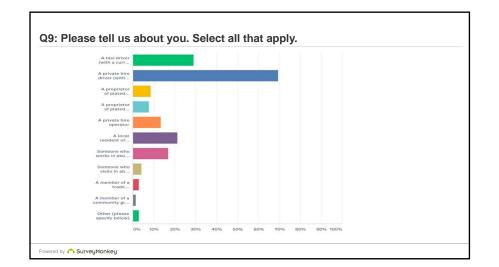
Answered: 141	Skipped: 0				
	ANSWER CHOICES	RESPONSES			
	Yes	56.03%	79		
	No	32.62%	46		
	Don't know	11.35%	16		
	TOTAL		141		



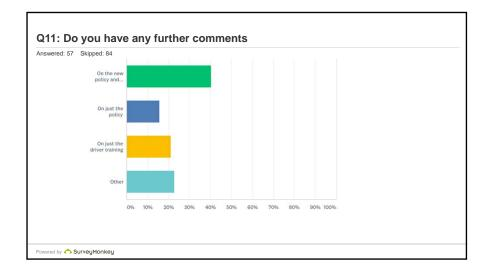
ANSWER CHOICES RESPONSES
Yes 41.43% 58
No 43.57% 61
Don't know 15.00% 21
TOTAL 140



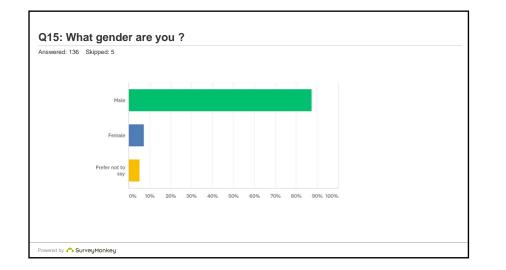
Answered: 141	Skipped: 0				
	ANSWER CHOICES RESPONSES				
	Yes	38.30%	54		
	No	46.10%	65		
	Don't know	15.60%	22		
	TOTAL		141		



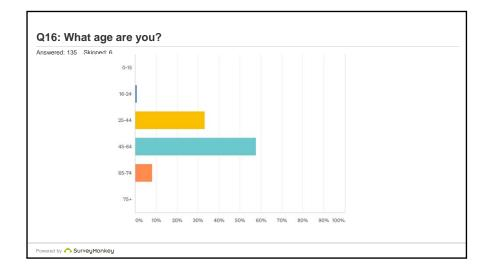
Answered: 141	Skipped: 0		
	ANSWER CHOICES	RESPONSES	
	A taxi driver (with a current licence)	29.08%	41
	A private hire driver (with a current licence)	69.50%	98
	A proprietor of plated hackney carriage vehicle	8.51%	12
	A proprietor of plated private hire vehicle	7.80%	11
	A private hire operator	13.48%	19
	A local resident of above Borough	21.28%	30
	Someone who works in above Borough	17.02%	24
	Someone who visits in above Borough	4.26%	6
	A member of a trade association (please specify below)	2.84%	4
	A member of a community group (please specify below)	1.42%	2
	Other (please specify below)	2.84%	4
	Total Respondents: 141		



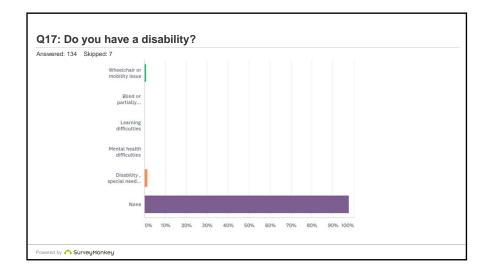
Answered: 57	Skipped: 84				
	ANSWER CHOICES	RESPONSES			
	On the new policy and driver training	40.35%	23		
	On just the policy	15.79%	9		
	On just the driver training	21.05%	12		
	Other	22.81%	13		
	TOTAL		57		



Skipped: 5		
ANSWER CHOICES	RESPONSES	
Male	87.50%	119
Female	7.35%	10
Prefer not to say	5.15%	7
TOTAL		136



Inswered: 135	Skipped: 6		
	ANSWER CHOICES	RESPONSES	
	0-15	0.00%	0
	16-24	0.74%	1
	25-44	33.33%	45
	45-64	57.78%	78
	65-74	8.15%	11
	75+	0.00%	0
	TOTAL		135



eu. 134	Skipped: 7		
	ANSWER CHOICES	RESPONSE	s
1	Wheelchair or mobility issue	0.75%	1
	Blind or partially sighted	0.00%	0
	earning difficulties	0.00%	0
	Mental health difficulties	0.00%	0
1	Disability , special need or medical condition not listed	1.49%	2
	None	97.76%	131
1	FOTAL		134